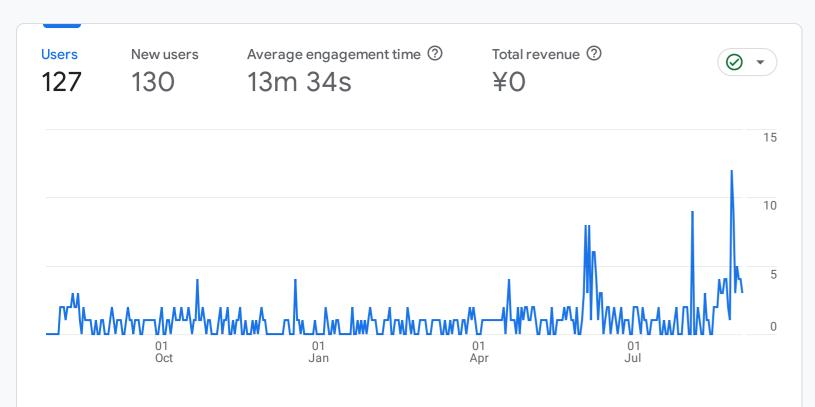
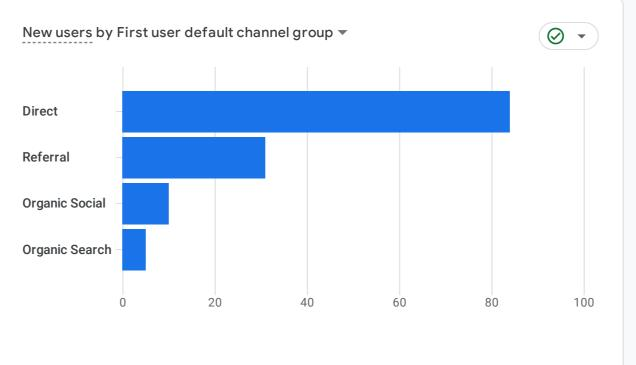


A All Users Add comparison +

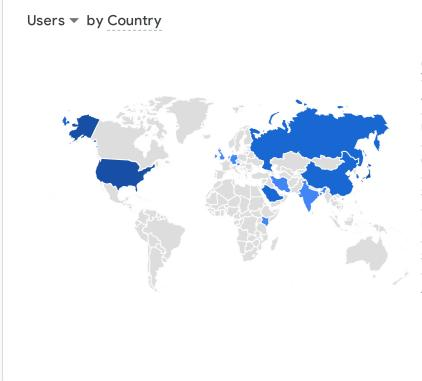
Reports snapshot



WHERE DO YOUR NEW USERS COME FROM?

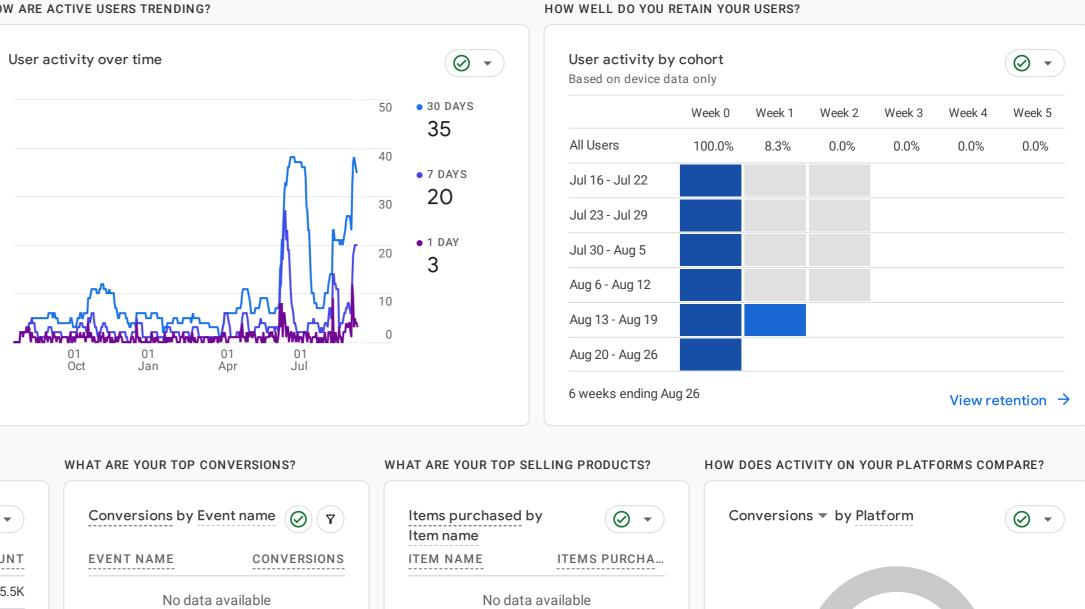


HOW ARE ACTIVE USERS TRENDING?



COUNTRY	USERS	
Japan	82	
United States	22	
China	5	
Saudi Arabia	5	
Russia	2	
South Korea	2	
Austria	1	

View countries \rightarrow



View items \rightarrow

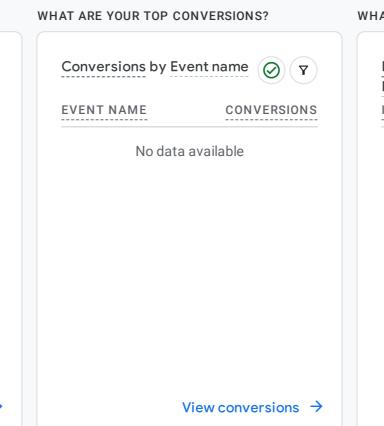
WHICH PAGES AND SCREENS GET THE MOST VIEWS?

Views by Page title and screen class	✓
PAGE TITLE AND SCREEN CLASS	VIEWS
tyamazaki.com	1.3k
tyamazaki	1.2K
tyamazaki's portfolio website	1.1K
tyamazaki.com/review	463
tyamazaki.com/blog	439
ty/review/202308	206
tyamazaki.com/projects	205

View pages and screens \rightarrow



EVENT NAME	EVENT COUNT
page_view	5.5K
user_engagement	4.5K
scroll	1.5K
session_start	1.2K
click	249
first_visit	130
file_download	1



Custom Aug 1, 2022 - Aug 27, 2023 -

Ō

WHAT ARE YOUR TOP CAMPAIGNS?

Session default channel group 🔻	
SESSION DEFAULT CHANN	SESSIONS
Referral	594
Direct	481
Organic Search	69
Organic Social	52
Unassigned	15

No data available

View tech details \rightarrow

View user acquisition \rightarrow

